

# Major Indices outlook Date 7-Dec-2018

Nifty 50 10601.15(-1.71%)



Nifty 50 is in very short term bearish trend as it is sutaining below 5DEMA. RSI is losing strength currently at 46.72. Which is below 9DEMA. Bollinger Band(BB) has started contracting. It is indicating decrease in the volatility in the direction of current trend and probable reversal in current trend. Nifty 50 had close above higher band of BB and now it is trading between the BB. There are chances of Bearish reversal.

Nifty 50 is maintaining Bearish trend. It is advisable to hold short position if any.



NiftyBank is outperforming Nifty on strength front and but on momentum front it is underperforming. NiftyBank is in very short term bearish trend as it is sutaining below 5DEMA.& RSI is losing strength currently at 50.85. Which is below 9DEMA. Momentum indicator is showing negative momentum build up. Which is below 9DEMA. Bollinger Band(BB) has started contracting. It is indicating decrease in the volatility in the direction of current trend and probable reversal in current trend.

NiftyBank is maintaining Bearish trend. It is advisable to hold short position if any.

# RSI\_RSI Avg RSCStrength\_RSI Avg -50

[Index and sectorial charts] [Log] F7Net

Ď

27

Daily

14750.6(-1.45%)

NFPvt Bank

7-NFPvt Bank - 06/12/18

NFPvt Bank is outperforming Nifty on strength front and but on momentum front it is underperforming. NFPvt Bank is in very short term bearish trend as it is sutaining below 5DEWA. & RSI is losing strength currently at 48.98. Which is below 9DEWA. Momentum indicator is showing negative momentum build up. Which is below 9DEWA. Bollinger Band(BB) has started contracting. It is indicating decrease in the volatility in the direction of current trend and probable reversal in current trend.

NFPvt Bank is maintaining Bearish trend. It is advisable to hold short position if any.

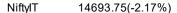


30

NftyPSUBk is underperforming Nifty on both strength and momentum front. NftyPSUBk is in very short term bearish trend as it is sutaining below 5DEMA.& RSI still in weak zone currently at 43.16. Which is below 9DEMA. Bollinger Band(BB) has started expanding. It is indicating increase in the volatility in the direction of current trend. NftyPSUBk has closed below low er band of BB.

NftyPSUBk is turning Bearish. It is creating an opportunity to generate new short position into index components.







NiftyIT is outperforming Nifty on both strength and momentum front. NiftyIT is in very short term bearish trend as it is sutaining below 5DEMA. RSI is losing strength currently at 52.12. Which is below 9DEMA. Bollinger Band(BB) has continuously expanding. It is indicating increase in the volatility in the direction of current trend.

NiftyIT is in consolidation zone. Further weakness in index value and indicator value will lead to deeper correction in Index and vice versa.

#### NiftyAuto 8791.4(-2.29%)



NiftyAuto is underperforming Nifty on both strength and momentum front. NiftyAuto is in very short term bearish trend as it is sutaining below 5DEMA. &RSI still in weak zone currently at 36.28. Which is below 9DEMA. Bollinger Band(BB) has started expanding. It is indicating increase in the volatility in the direction of current trend. NiftyAuto has closed below lower band of BB.

NiftyAuto is in consolidation zone. Further weakness in index value and indicator value will lead to deeper correction in Index and vice versa.

# NiftyFMCG 29489.3(-1.52%)



Nifty FMCG is outperforming Nifty on strength front and but on momentum front it is underperforming. Nifty FMCG is in very short term bearish trend as it is sutaining below 5DEMA.& RSI is losing strength currently at 50.52. Which is below 9DEMA. Momentum indicator is show ing negative momentum build up. Which is below 9DEMA. Bollinger Band(BB) has started contracting. It is indicating decrease in the volatility in the direction of current trend and probable reversal in current trend.

NiftyFMCG is maintaining Bearish trend. It is advisable to hold short position if any.

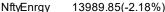
#### NiftyPhrma 8686.5(-1.45%)



NiftyPhrma is underperforming Nifty on both strength and momentum front. NiftyPhrma is in very short term bearish trend as it is sutaining below 5DEMA. RSI still in weak zone currently at 32.81. Which is below 9DEMA. Bollinger Band(BB) has started expanding. It is indicating increase in the volatility in the direction of current trend. NiftyPhrma has closed below lower band of BB.

NiftyPhrma is in consolidation zone. Further weakness in index value and indicator value will lead to deeper correction in Index and vice versa.

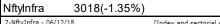






NftyEnrgy is underperforming Nifty on both strength and momentum front. NftyEnrgy is in very short term bearish trend as it is sutaining below 5DEMA.& RSI still in weak zone currently at 43.84. Which is below 9DEMA. Bollinger Band(BB) has started contracting. It is indicating decrease in the volatility in the direction of current trend and probable reversal in current trend.

NftyEnrgy is maintaining Bearish trend. It is advisable to hold short position if any.





[Index and sectorial charts] [Log] F7Net NftyInfra is underperforming Nifty on both strength and momentum front. NftyInfra is in very short term bearish trend as it is sutaining below 5DEMA. & RSI still in w eak zone currently at 43.86. Which is below 9DEMA. Momentum indicator is showing negative momentum build up. Which is below 9DEMA. Bollinger Band(BB) has started expanding. It is indicating increase in the volatility in the direction of current trend. NftyInfra has closed below lower band of BB.

NftyInfra is turning Bearish. It is creating an opportunity to generate new short position into index components.

### NiftvMetal 3085.4(-1.11%)



NiftyMetal is underperforming Nifty on both strength and momentum front. NiftyMetal is in very short term bearish trend as it is sutaining below 5DEMA.& RSI still in w eak zone currently at 34.08. Which is below 9DEMA. Bollinger Band(BB) has started expanding. It is indicating increase in the volatility in the direction of current trend.

NiftyMetal is in consolidation zone. Further weakness in index value and indicator value will lead to deeper correction in Index and vice versa.

# NiftyRIty 229.3(-2.46%)



NiftyRity is outperforming Nifty on both strength and momentum front. NiftyRity is in very short term bearish trend as it is sutaining below 5DEMA. & RSI is losing strength currently at 53.35. Which is below 9DEMA. Bollinger Band(BB) has continuously expanding. It is indicating increase in the volatility in the direction of current trend. NiftyRity had close above higher band of BB and now it is trading between the BB. There are chances of Bearish reversal.

NiftyRity is turning Bearish. It is creating an opportunity to generate new short position into index components.



NiftyMedia 2473.5(-1.05%)



NiftyMedia is underperforming Nifty on both strength and momentum front. NiftyMedia is in very short term bearish trend as it is sutaining below 5DEMA. & RSI is losing strength currently at 47.33. Which is below 9DEMA. Momentum Indicator is showing positive momentum in coming few trading session. Which is above 9DEMA. Bollinger Band(BB) has started contracting. It is indicating decrease in the volatility in the direction of current trend and probable reversal in current trend.

NiftyMedia is turning Bearish. It is creating an opportunity to generate new short position into index components.

Report generated by Research Team Grovalue financial services Ltd Mr. Vishal Wagh (Senior Research Analyst)

\*\*\*\*\*For Disclaimer please visit www.grovalue.in/disclaimer/
For queries one can mail at research@grovalue.in, For contact 022-62166666