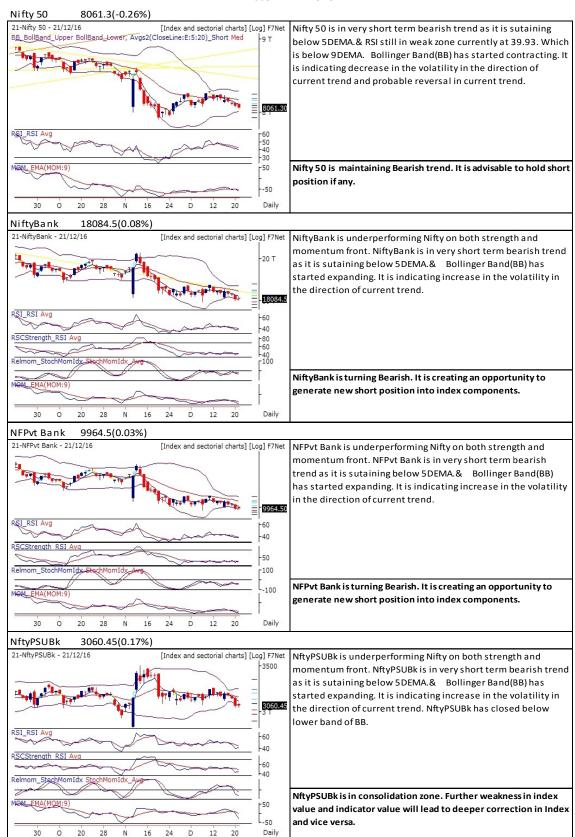
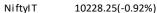


Major and sectorial Indices outlook

Date-22-12-2016









[Index and sectorial charts] [Log] F7Net | NiftyIT is outperforming Nifty on both strength and momentum front. NiftyIT is in very short term bullish trend as it is sutaining above 5DEMA. RSI is losing strength currently at 60.16. Which is below 9DEMA. Momentum Indicator is showing positive momentum in coming few trading session. Which is above 9DEMA. Bollinger Band(BB) has started contracting. It is indicating decrease in the volatility in the direction of current trend and probable reversal in current trend.

> NiftyIT is turning Bullish. It is creating an opportunity to generate new long position into index components.

NiftyAuto 9013(-0.11%)



NiftyAuto is underperforming Nifty on both strength and momentum front. NiftyAuto is in very short term bearish trend as it is sutaining below 5DEMA. & RSI still in weak zone currently at 43.18. Which is below 9DEMA. Bollinger Band(BB) has started contracting. It is indicating decrease in the volatility in the direction of current trend and probable reversal in current trend.

NiftyAuto is turning Bearish. It is creating an opportunity to generate new short position into index components.

NiftyFMCG 19809.7(-1.16%)



momentum front. NiftyFMCG is in very short term bearish trend as it is sutaining below 5DEMA. & RSI still in weak zone currently at 38.34. Which is below 9DEMA. Bollinger Band(BB) has started expanding. It is indicating increase in the volatility in the direction of current trend.

NiftyFMCG is turning Bearish. It is creating an opportunity to generate new short position into index components.

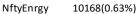
NiftyPhrma 10361.6(-0.73%)



NiftyPhrma is underperforming Nifty on both strength and momentum front. NiftyPhrma is in very short term bearish trend as it is sutaining below 5DEMA. & RSI still in weak zone currently at 31.32. Which is below 9DEMA. Bollinger Band(BB) has started expanding. It is indicating increase in the volatility in the direction of current trend. NiftyPhrma has closed below lower band of BB.

NiftyPhrma is in consolidation zone. Further weakness in index value and indicator value will lead to deeper correction in Index and vice versa.







Index and sectorial charts] [Log] F7Net | MftyEnrgy is outperforming Nifty on both strength and momentum front. NftyEnrgy is in very short term bullish trend as it is sutaining above 5DEMA. RSI holding strongly at 61.06. Which is above 9DEMA. Momentum Indicator is showing positive momentum in coming few trading session. Which is above 9DEMA. Bollinger Band(BB) has started contracting. It is indicating decrease in the volatility in the direction of current trend and probable reversal in current trend.

NftyEnrgy is turning Bullish. It is creating an opportunity to generate new long position into index components.

NftyInfra 2704.75(-0.06%)



NftyInfra is underperforming Nifty on both strength and momentum front. NftyInfra is in very short term bearish trend as it is sutaining below 5DEMA. & RSI still in weak zone currently at 40.09. Which is below 9DEMA. Bollinger Band(BB) has started contracting. It is indicating decrease in the volatility in the direction of current trend and probable reversal in current trend.

NftyInfra is maintaining Bearish trend. It is advisable to hold short position if any.

NiftyMetal 2707.8(0.53%)



NiftyMetal is outperforming Nifty on strength front and but on momentum front it is underperforming. NiftyMetal is in very short term bearish trend as it is sutaining below 5DEMA. Momentum Indicator is showing range bound momentum in coming few trading sessions. Which is below 9DEMA. Bollinger Band(BB) has started contracting. It is indicating decrease in the volatility in the direction of current trend and probable reversal in current trend.

NiftyMetal is in consolidation zone. Further weakness in index value and indicator value will lead to deeper correction in Index and vice versa.

NiftyRlty 167.65(1.04%)



NiftyRIty is outperforming Nifty on both strength and momentum front. NiftyRIty is in very short term bullish trend as it is sutaining above 5DEMA. RSI holding strongly at 45.28. Which is above 9DEMA. Bollinger Band(BB) has started contracting. It is indicating decrease in the volatility in the direction of current trend and probable reversal in current trend.

NiftyRlty is turning Bullish. It is creating an opportunity to generate new long position into index components.



NiftyMedia 2551.85(-1%)



[Index and sectorial charts] [Log] F7Net MiftyMedia is underperforming Nifty on both strength and momentum front. NiftyMedia is in very short term bearish trend as it is sutaining below 5DEMA. & RSI still in weak zone currently at 40.45. Which is below 9DEMA. Bollinger Band(BB) has started expanding. It is indicating increase in the volatility in the direction of current trend.

NiftyMedia is in consolidation zone. Further weakness in index value and indicator value will lead to deeper correction in Index and vice versa.

Report generated by Research Team Grovalue financial services Ltd Mr. Vishal Wagh (Senior Research Analyst)

Mr. Atul Panpatil (Research Analyst)

*****For Disclaimer please visit www.grovalue.in/disclaimer/

For queries one can mail at research@grovalue.in, For contact 022-62166666