

Major and sectorial Indices outlook

Date-19-12-2016



Nifty 50 is in very short term bearish trend as it is sutaining below 5DEMA. & RSI still in weak zone currently at 44.52. Which is below 9DEMA. Momentum Indicator is showing positive momentum build up. Which is above 9DEMA. Bollinger Band(BB) has started contracting. It is indicating decrease in the volatility in the direction of current trend and probable reversal in current trend.

Nifty 50 is turning Bearish. It is creating an opportunity to generate new short position into index components.

NiftyBank 18312.8(-0.48%)



NiftyBank is underperforming Nifty on both strength and momentum front. NiftyBank is in very short term bearish trend as it is sutaining below 5DEMA. & RSI still in weak zone currently at 42.73. Which is below 9DEMA. Momentum Indicator is showing positive momentum build up. Which is above 9DEMA. Bollinger Band(BB) has continuously contracting. It is indicating decrease in the volatility in the direction of current trend.

NiftyBank is in consolidation zone. Further weakness in index value and indicator value will lead to deeper correction in Index and vice versa.

NFPvt Bank 10071.25(-0.64%)



NFPvt Bank is underperforming Nifty on both strength and momentum front. NFPvt Bank is in very short term bearish trend as it is sutaining below 5DEMA. & RSI still in weak zone currently at 40.86. Which is below 9DEMA. Momentum Indicator is showing positive momentum build up. Which is above 9DEMA. Bollinger Band (BB) has continuously contracting. It is indicating decrease in the volatility in the direction of current trend.

NFPvt Bank is in consolidation zone. Further weakness in index value and indicator value will lead to deeper correction in Index and vice versa.

NftyPSUBk 3169.05(-0.43%)



NftyPSUBk is outperforming Nifty on both strength and momentum front. NftyPSUBk is in very short term bearish trend as it is sutaining below 5DEMA. & RSI is losing strength currently at 49.28. Which is below 9DEMA. Momentum Indicator is showing range bound momentum in coming few trading sessions. Which is above 9DEMA. Bollinger Band(BB) has continuously contracting. It is indicating decrease in the volatility in the direction of current trend.

NftyPSUBk is in consolidation zone. Further weakness in index value and indicator value will lead to deeper correction in Index and vice versa.







[Index and sectorial charts] [Log] F7Net NiftylT is outperforming Nifty on both strength and momentum front. NiftylT is in very short term bullish trend as it is sutaining above 5DEMA. RSI holding strongly at 62.4. Which is above 9DEMA. Bollinger Band(BB) has started contracting. It is indicating decrease in the volatility in the direction of current trend and probable reversal in current trend.

NiftyIT is turning Bullish. It is creating an opportunity to generate new long position into index components.

NiftyAuto 9153.5(0.39%)



NiftyAuto is outperforming Nifty on both strength and momentum front. NiftyAuto is in very short term bearish trend as it is sutaining below 5DEMA. & RSI holding strongly at 47.96. Which is above 9DEMA. Bollinger Band(BB) has continuously expanding. It is indicating increase in the volatility in the direction of current trend.

NiftyAuto is turning Bullish. It is creating an opportunity to generate new long position into index components.

NiftyFMCG 19982.6(-0.77%)



[Index and sectorial charts] [Log] F7Net NiftyFMCG is underperforming Nifty on both strength and momentum front. NiftyFMCG is in very short term bearish trend as it is sutaining below 5DEMA. & RSI still in weak zone currently at 40.51. Which is below 9DEMA. Bollinger Band(BB) has started contracting. It is indicating decrease in the volatility in the direction of current trend and probable reversal in current trend.

NiftyFMCG is maintaining Bearish trend. It is advisable to hold short position if any.

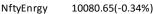
NiftyPhrma 10646.5(-0.08%)



NiftyPhrma is underperforming Nifty on both strength and momentum front. NiftyPhrma is in very short term bearish trend as it is sutaining below 5DEMA. & RSI still in weak zone currently at 38.59. Which is below 9DEMA. Momentum Indicator is showing range bound momentum in coming few trading sessions. Which is above 9DEMA. Bollinger Band(BB) has started expanding. It is indicating increase in the volatility in the direction of current trend.

NiftyPhrma is turning Bearish. It is creating an opportunity to generate new short position into index components.







[Index and sectorial charts] [Log] F7Net momentum front. NftyEnrgy is in very short term bearish trend as it is sutaining below 5 DEMA. & RSI is losing strength currently at 57.62. Which is below 9DEMA. Bollinger Band(BB) has started contracting. It is indicating decrease in the volatility in the direction of current trend and probable reversal in current trend. NftyEnrgy had close above higher band of BB and now it is trading between the BB. There are chances of Bearish reversal.

NftyEnrgy is maintaining Bearish trend. It is advisable to hold short position if any.

NftyInfra 2736.05(-0.47%)



NftyInfra is outperforming Nifty on strength front and but on momentum front it is underperforming. NftyInfra is in very short term bearish trend as it is sutaining below 5DEMA. & RSI is losing strength currently at 45.22. Which is below 9DEMA. Momentum Indicator is showing range bound momentum in coming few trading sessions. Which is above 9DEMA. Bollinger Band(BB) has started contracting. It is indicating decrease in the volatility in the direction of current trend and probable reversal in current trend.

NftyInfra is maintaining Bearish trend. It is advisable to hold short position if any.

NiftyMetal 2742.8(-1.58%)



NiftyMetal is outperforming Nifty on strength front and but on momentum front it is underperforming. NiftyMetal is in very short term bearish trend as it is sutaining below 5DEMA. & RSI is losing strength currently at 48.53. Which is below 9DEMA. Momentum Indicator is showing range bound momentum in coming few trading sessions. Which is below 9DEMA. Bollinger Band(BB) has started contracting. It is indicating decrease in the volatility in the direction of current trend and probable reversal in current trend.

 $\label{lem:normalize} \textbf{NiftyMetal} \ is turning \ Bearish. \ It is creating an opportunity to generate new short position into index components.$

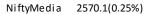
NiftyRlty 167.7(-0.09%)

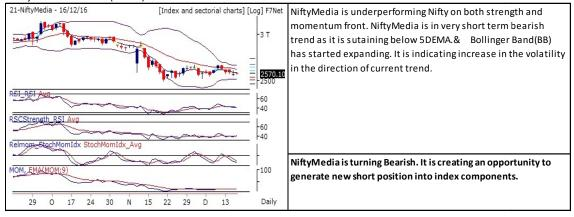


NiftyRIty is underperforming Nifty on strength front and but on momentum front it is outperforming. & NiftyRIty is in very short term bearish trend as it is sutaining below 5DEMA. & Momentum Indicator is showing positive momentum build up. Which is above 9DEMA. Bollinger Band(BB) has started contracting. It is indicating decrease in the volatility in the direction of current trend and probable reversal in current trend.

NiftyRlty is in consolidation zone. Further weakness in index value and indicator value will lead to deeper correction in Index and vice versa.







Report generated by Research Team Grovalue financial services Ltd Mr. Vishal Wagh (Senior Research Analyst) Mr. Atul Panpatil (Research Analyst)

*****For Disclaimer please visit www.grovalue.in/disclaimer/
For queries one can mail at research@grovalue.in, For contact 022-62166666